













VIEW 2 FROM CHAPEL ST TO CHURCH SIDE LOT FOTENN windmill line






















DETAIL: AMENITY TERRACE



DETAIL: FRONT ENTRANCE




DETAIL : ENTRANCE FROM BLACKBURN
VIEW TO APSE






DETAIL: VIEW FROM LAURIER





DETAIL: GROUND FLOOR CONDO



DETAIL: WINDOW NORTH FACADE



DETAIL: STAINED GLASS REFERENCE




DETAIL: VIEW FROM CHURCH TERRACE





DETAIL: CHURCH APSE FROM LAURIER (NIGHT)





DETAIL: VIEW FROM CHURCH TERRACE





